## **Business Continuity App**

iOS App User Guide

### Contents

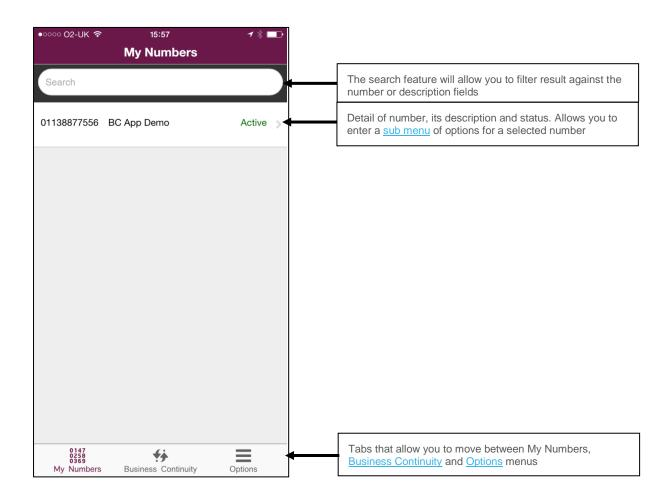
Contents	3
Business Continuity App Overview – My Numbers Screen	4
Business Continuity App Overview – Business Continuity Screen	5
Business Continuity App Overview – Options Screen	6
My Number Sub Menu	7
How to use the Follow Me Service	8

## Business Continuity App Overview – My Numbers Screen

The Business Continuity (BC) App. offers users an additional way to access a subset of Business Continuity functionality as subscribed at <u>www.mybusinesscontinuity.co.uk</u>.

Upon successful login, users are greeted with:

- A list of Business Continuity numbers from their company account
- A Business Continuity tab to filter numbers that have an active or inactive validated BC call plan
- An options tab containing information about the App
- A help section
- The logout option.

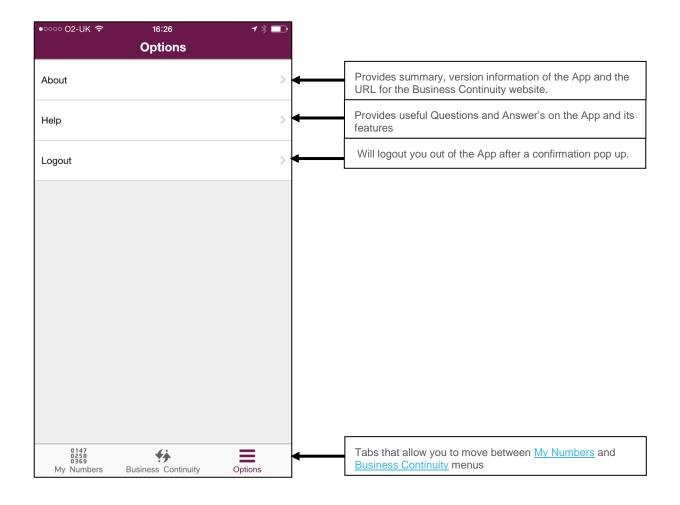


### Business Continuity App Overview – Business Continuity Screen

The Business Continuity screen on the App provides a user on the move with two click activation of predefined and validated BC plans created on the Business Continuity Portal. The screen displays them in two states, active or inactive, and allows for quick and simple activation or deactivation of the BC plan. Deactivation restores the previously active Stored Call Plan.

● ○ ○ ○ ○ ○ ○ ○ ○ ○ ○ ○ ○ ○ ○ ○ ○ ○ ○ ○	
Business Continuity	
Search	The search feature will allow you to filter results against the number or description fields
Inactive Active	Toggle and filter between numbers that have Inactive or Active validated DR call plans.
01138877556 BC App Demo	
	Numbers that have validated and inactive BC plans will appear in a list here. Each number can be individually selected by use of the check box for immediate activation of its defined BC plan. The user defined description is also displayed. When toggled the numbers with Active plans will be displayed.
Select All Activate	Select All option will tick all boxes within the list. Activate will activate any ticked numbers. The toggled option will Deactivate a checked numbers DR plan and return the number back to the last active Stored Call Plan.
9147 9359 0359 My Numbers Business Continuity Options	Tabs that allow you to move between <u>My Numbers</u> and Business Continuity and <u>Options</u> menus

# Business Continuity App Overview – Options Screen



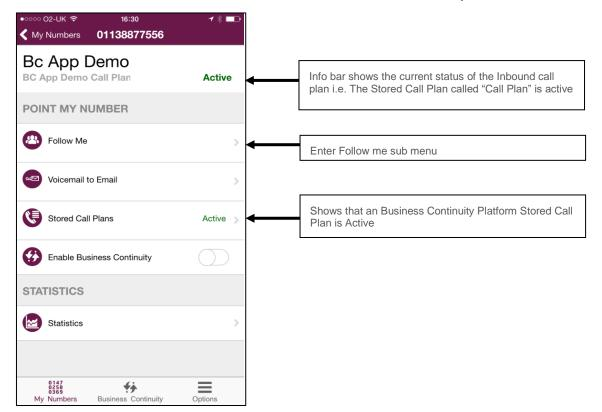
### My Number Sub Menu

The My Number sub menu gives the user access to a range of services that can be activated or viewed from a smart device whilst on the move.

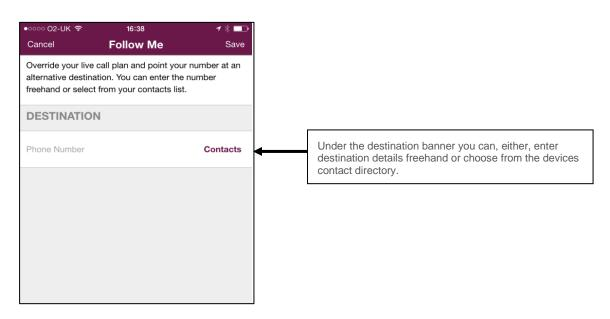
•୦୦୦୦ O2-UK 🗢 16:30	◀ 券 💶 •	
K My Numbers 01138877556		Back button to previous menu and detail of the number being viewed. Access to the Options menu.
Bc App Demo BC App Demo Call Plan	Active	Information about the User defined description, most recent call plan used and the call plan status of the selected number
POINT MY NUMBER	r	Shows the App call control options and which point my number option is active.
Bollow Me	>	Follow me - Point your number to one or more destinations which will ring simultaneously when your
Voicemail to Email	>	number is called. <u>Voicemail to Email</u> - Point your number to voicemail and
Stored Call Plans	Active 🔪 🔫	receive the recorded message to a defined email address. Will be greyed out if not subscribed to.
Enable Business Continuity	$\supset$	Stored Call Plans - Point your number to an existing call plan previously created on the Business Continuity portal.
STATISTICS		Enable Business Continuity Slider – One touch activation of your Business Continuity Portal defined BC
Statistics		plan. If no BC plan is set option will be greyed out
		Access to the performance statistics associated to the number selected
0147 0258 0369 My Numbers Business Continuity Opt		Tabs that allow you to move between <u>My Numbers</u> and <u>Business Continuity</u> menus

### How to use the Follow Me Service

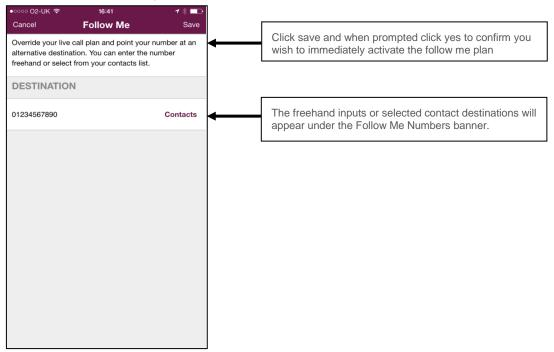
The Follow Me service is exclusive to the App and allows you to immediately point your number to an alternative destination. You can enter a number freehand or select from your contacts list.



You will now presented with the Follow Me menu screen



#### Click save to activate the plan.



The Follow Me plan will be immediately activated and the App will return you to the My Number menu.

